BELLA PALMA

INCLUDED FEATURES

DISTINGUISHED EXTERIOR FEATURES

- Inspiring and detailed exterior elevations with brick and cultured stone by Boral accents (select elevations)
- Architecturally selected exterior color palettes
- Irrigation, solar sync auto timer, and sod per MWELO requirements
- Good neighbor fence with side yard access gate on garage side
- Attractive coach lighting (elevation specific)
- Full perimeter round rain gutters (per plan) tied into yard drains
- · Front and rear yard hose bibs
- Class A Fire Resistant Concrete Tile Roof Material
- Energy-efficient Radiant barrier roof sheeting that provides greater comfort

INVITING INTERIORS

- Spacious single and two story floor plans with great rooms, dining rooms, dens, and covered patios (per plan)
- 10' ceilings first floor, 9' ceilings second floor
- Monte Verde vinyl windows with cam lock for an abundance of natural light
- · Wood shelves in closets
- Sherwin Williams paint throughout
- 7 1/4" baseboards throughout the entire home
- Window stool and apron
- Open painted stair rails (select plans)
- 8' Masonite Cheyenne interior doors with Schlage knobs in nickel finish
- Brushed nickel hardware, plumbing fixtures, and lighting fixtures throughout
- Brushed nickel chandeliers in dining rooms (select plans)
- Recessed lighting in the entry, kitchen, nook and hallways (per plan)
- Maple cabinets throughout
- Handset 17"x17" tile flooring (select areas)

- Interior laundry rooms with tile countertops
- Ceiling fan with light kit in the great room and owner's suite with dimmers
- · CAT-5 in great room and owner's suite
- Flat panel TV pre-wire at great room and owner's suite

GOURMET KITCHENS


- Moen® Pulldown faucet with spray nozzle
- Recessed lighting
- 42" upper cabinets and full depth shelves
- Granite slab counters with 6" granite backsplash
- · Deluxe undermount stainless steel sink
- · Whirlpool appliances include:
- Energy Star Certified dishwasher
- 36" 5 burner gas cooktop
- Convertible under cabinet hood
- Single wall oven with microwave above
- Spacious walk-in pantry with wood shelves (select plans)
- Oversized islands with seating area (per plan)
- Convenient USB port installed for everyday electronics

OWNER'S SUITE

- Elegantly designed owner's suite with separate bathroom
- Dual vanities with granite slab countertops and 6" granite backsplash
- Luxurious soaking tub with oversized shower
- Spacious walk-in closet with wood shelving

QUALITY GREEN-BUILT ENERGY FEATURES

- Energy-efficient, silver coated, Low-E Monte Verde white vinyl frame windows with grids (per plan & elevation)
- Energy-efficient 2' x 4' R-13 or 2' x 6' R-19 wall system, R-49 ceiling with T24 foaming for draft protection (per plan)
- Lyric® by Honeywell programmable energyefficient automatic setback thermostat with geo-fencing
- Fire sprinklers and carbon monoxide detectors per code
- Electronic timer and sprinklers with weathersensing irrigation system
- Rinnai® tankless water heater for endless hot water
- Energy-efficient 16 SEER HVAC
- · R-6 insulated duct system
- Third party inspections HERS and Quality Insulation Inspection for quality assurance
- Solar energy system by SunPower**
 *Lease with purchase option.



BELLA PALMA

THE SAVANNA







BELLA PALMA THE SAVANNA

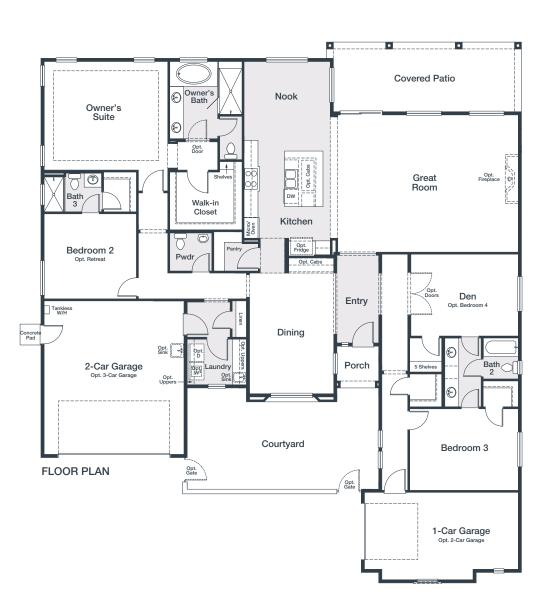
Approx. 3,100 Sq. Ft. | One-Story 3 Bedrooms | 2.5 Bathrooms 2-Car Garage + Separate 1-Car Garage

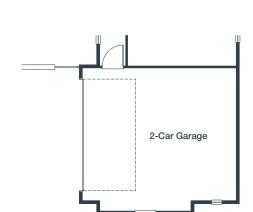


OPT. BEDROOM 4 AT DEN

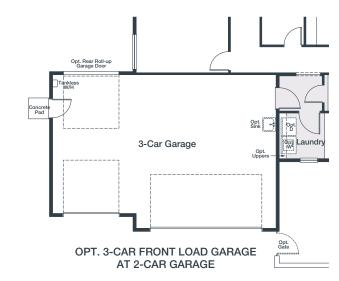


OPT. RETREAT AT BEDROOM 2





OPT. 2-CAR SIDE LOAD GARAGE AT 1-CAR GARAGE





Elevation A - Spanish



Elevation B - Bungalow



Elevation C - Cottage

